

RETURNED FEMALE MIGRANTS TO EL SALVADOR

January - December 2023



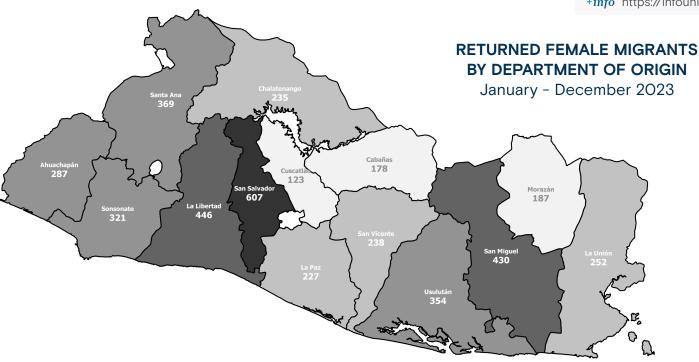
+info https://infounitnca.iom.int/



January - December 2023

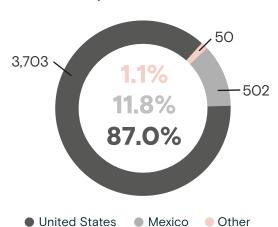
123 - 187 188 - 252

253 - 369 370 - 446447 - 607



Source: Dirección General de Migración y Extranjería (DGME)

Returned female migrants by country of apprehension January - December 2023





January - December 2023

Female adultsFemale children



Economic Reasons

72.7% 69.2%

8.6%

8.8%

Domestic Violence

1.8% 2.5% Insecurity

Other reason 16

Family Reunification

17.0%

19.5%

11

Returned migrants by sex

January - December 2023



7.753 Male

3,050

Female

71.8%

28.2%



1.204

Female children

52.9%

47.1%



RETURNED FEMALE MIGRANTS TO EL SALVADOR

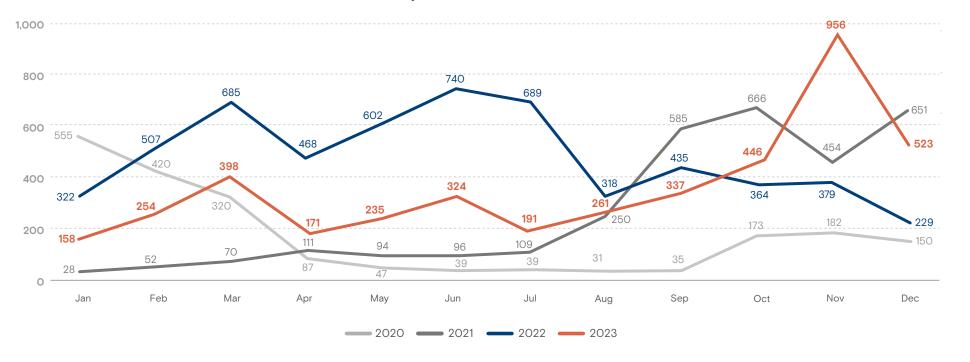
January - December 2023



+info https://infounitnca.iom.int/

Total number of returned female migrants to El Salvador by month

January 2020 - December 2023



Variation: January - December 2022 and January - December 2023

Total Variation

-25.9%

2022: 5,738

2023: 4,254

United States


-8.2%



2022: 4,032 2023: 3,703

Female adults

Children and Adolescents



-35.5%



Mexico





2022: 1,648 2023: 502

Female adults

-71.8%

2022: 1,071 2023: 302

Children and Adolescents

-65.3% 2022: 577

2023: 200

